# Budget Lightweight Backpacking for Scouts



**Doug Johnson** 

Former Staff at BackpackingLight.com Assistant Scoutmaster- Troop 312, 681 Pacific Crest Trail Thruhiker- 2023 Amy Johnson Scoutmaster- Troop 681

25 years of backpacking experience

## DOUG JOHNSON

- Extensive experience backpacking, mountaineering, canoeing, and cycling- ultralight for 20+ years
- Pacific Crest Trail thruhiker-2023
- Writer, Editor, and Gear Reviewer
   at <u>BackpackingLight</u> from 2003-2022
- I love ultralight because it levels the playing field for younger Scouts and makes backpacking so much more fun!

https://www.youtube.com/@quakingleaf



## AMY JOHNSON

- Scoutmaster of Troop 681 for female and non-binary Scouts
- 25 years of backpacking across
   North America
- Led 3 Scout 50 Milers
- I love ultralight because it allows me to enjoy my trips more and I can go faster and further without getting hurt.



#### WHY ULTRALIGHT?

- More comfortable
- Less dangerous (fewer injuries)
- You can go further, hike faster, and climb higher
- Greater connection with the surroundings
- Younger scouts can keep up with older scouts (and adults can keep up with older Scouts!)
- It's more fun!




# ULTRALIGHT BACKPACKING MYTHS



- 1) Ultralight backpacking is for experts only.
- 2) Ultralight backpacking is uncomfortable.
- 3) Ultralight backpacking is expensive.
- 4) Ultralight backpacking is unsafe.

None of these are true!

Scouting Magazing
<a href="https://scoutingmagazine.org/20">https://scoutingmagazine.org/20</a>
<a href="https://scoutingmagazine.org/20">16/08/shed-pounds-pack-using-ultralight-backpacking-strategies/</a>



BACKPACKER

BACKPACKER

#### SCOUTS IN ACTION!

https://www.youtube.com/watch?v=ObiPoZePm-o&t=2s

- Section J of the Pacific Crest Trail: Snoqualmie to Stevens: 7 days, 51 miles, 8900 ft. of elevation gain (exceeds the most challenging "Super Strenuous" 7 day route at Philmont)
- Notice: 12 year old girl keeping up with 14-16 year old boys
- All Scouts used lightweight packs
- "Truddy" system was used (2 male/1 female), prior to it being removed by Scouts BSA










# CATEGORIES OF PACK WEIGHT

EXPEDITION:



TRADITIONAL: pounds AROVE

You Now?





Scout goal: Lightweight <20 lb base weight:

Pack weight before food, water, and fuel

#### Lightweight (the Scouting SWEET SPOT!)

15

Tradit

- Hea
- Int pac
  - (pa
- Boo sup
- Tre bal
- 35+

- < 20 pound base weight (all gear minus food, water, fuel)
- Less stuff, more shared gear, lighter gear (without breaking the bank)
- Lightweight pack with internal frame that is more forgiving (pack 3-4 pounds)
- Trail running shoes can be used
- Trekking poles optional

ss stuff due to ack 1-2

oes can be

or speed eight

# LET'S CHECK OUT THE PACKS!

```
All include 2 days of food (3lbs) and 1L of water (2.2 lb)

Traditional: 35lbs base weight + 5lb food/water = 40 lbs (18kg)

Lightweight: 20lbs base weight + 5lb food/water = 25 lbs (11kg)

Ultralight (my PCT kit): 10 lbs base weight + 5lb = 15 lbs (7kg)
```

Break: 10 minutes to check out packs

#### HOW TO LIGHTEN YOUR GEAR - RYAN JORDAN, BACKPACKINGLIGHT

- 1) Weigh all your stuff
  - Buy a scale! \$15 at Amazon
  - Put your gear on a spreadsheet so you know what you're carrying
- 2) Reduce the Big 3 (shelter, sleep system, pack) to < 9 pounds
- 3) Limit your contingencies with good planning
  - Only prepare for likely disasters/issues
- 4) Consider function first-lightest item for the job
- 5) Simplify!
  - Fewer items are easier to keep track of and weigh less
  - Use multi-function items (hiking/tent poles, clothing with sleeping bag
- 6) Replace gear with skills

# The Gear

What's in the packs?

#### GEAR LISTS AND FOCUS ON THE BIG 3

Good general backpacking gear list: <a href="https://www.backpacker.com/skills/ultralight-gear-checklist">https://www.backpacker.com/skills/ultralight-gear-checklist</a>

Gear list for new scouts: <a href="https://backpackinglight.com/boy\_scout\_gear\_list/">https://backpackinglight.com/boy\_scout\_gear\_list/</a>

Boy scout ultralight gear list: <a href="https://boyslife.org/outdoors/outdoorarticles/18671/ultralight-backpacking-sample-">https://boyslife.org/outdoors/outdoorarticles/18671/ultralight-backpacking-sample-</a>

gear-list/

Lightweight System	Big 3 Weight (pack, shelter, sleep system) = 8 lb)	
Pack - backpack - Waterproof liner - Pack cover - Stuff sacks	3.5 lb total - 40 oz (2.5lb) - 2 oz. (\$1) - 4 oz - 10 oz	50-55 liter Internal frame pack (like REI Flash 55) Trash compactor bag Silnylon - correct size Waterproof stuff sacks
Shelter - Single wall tent- shared - Stakes-shared	1.5 lb total - 24 oz (1.5 lb) - 2 oz	Shared (3lb), 2-person (like Tarpent Double Rainbow) Shared (8oz)
Sleeping - sleeping bag or quilt - Sleeping pad	3.0 lb total - 48 oz (2.5lb) - 10 oz	Down is best, spend your \$ here Foam, short- Zrest or RidgeRest

#### BIG 3: SLEEP SYSTEM- PAD

Goal: 3 pounds: sleeping bag + pad

Foam pads are easy, light, warm, and never leak!

Get a short and use your pack for your feet

Cascade Designs RidgeRest Classic Regular- 14oz,

\$32

Nemo Equipment Switchback - Regular - 10.5 oz, \$45

Air pads are comfy but you better make sure it's insulated or you'll be cold! Warm air pads are not cheap (but can make a much nicer experience for adults!)

#### BIG 3: SLEEP SYSTEM - SLEEPING BAG

Goal: 3 pounds-bag/quilt + sleeping pad

- Synthetic- bulky, heavy, cheaper, insulates slightly better when wet
- Down- smaller, lighter, longer lasting (use waterproof stuff sack)
- 20 degree is a good overall rating. Push into winter with warm clothing

#### Budget down bags:

TOP PICK: Kelty Cosmic 20 - 2.7 lb \$160 - excellent for the \$

Paria Outdoor Products Thermodown 15 2.75lb \$160

Also check out Chinese brands such as AegisMax, NatureHike, and 3F for great deals on backpacking gear

Want to go lighter? Quilts keep you warm without wasting insulation under your body. great deal: <a href="Hammock Gear Economy Burrow">Hammock Gear Economy Burrow</a> 1.5 lb \$245

#### BIG 3:

#### Sleeping bas

- Heavier
- Has a zi hood
- Insulati around y includir where it compress ineffect
- Fixed wi
- If you r you don'



r and no hood
ur own hat or
a)
ation under youpad insulation

width
attach to
pad
rafty- not as
active sleepers

#### BIG 3: BACKPACK

Goal: Around 3-4 pounds, 50 liter pack, internal frame

NEEDS TO FIT (adjustable torso packs will adjust for your growing Scout)

Go to REI to measure the torso first <a href="https://www.rei.com/learn/expert-advice/backpacks-adjusting-fit.html">https://www.rei.com/learn/expert-advice/backpacks-adjusting-fit.html</a>

- <u>Osprey Ace 50</u>- 3lbs, \$190
- Granite Gear Crown2 60 2.5 lbs, \$100 SALE- small torso
- Alps Mountaineering Baja 60 3.1 lbs \$107 SALE!

Trash compactor bag for internal waterproofing, having an external raincover in addition is a good plan in Washington Waterproof <a href="stuff-sacks">stuff sacks</a> - 1 for clothing, 1 for sleeping bag, large ziplock for ditty bag (small items)

Expert Advice: Can you go lighter? YES! But a larger capacity pack and an internal frame are much more forgiving than a smaller, frameless pack. Once your kit is ultralight, the final thing is a lighter pack.



#### BIG 3: SHELTER

Goal: Less than 2 pounds per person

Less expensive option? Think Chinese. Great article re: tents from NatureHike, Mier (aka 3f) - <a href="https://momgoescamping.com/cheap-ultralight-tents/">https://momgoescamping.com/cheap-ultralight-tents/</a>

High quality option: Tarptent Double Rainbow- TOUGH, easy to set up, 2.5lb, \$300

https://www.tarptent.com/product/double-rainbow/

Buying troop shelters? <u>Tarptent Rainshadow 3</u> fits actual humans, is very durable, and is under 3 lbs

Trekking poles for hiking and shelter use- <u>carbon</u> <u>trekking poles</u> \$50

Need a groundsheet? (only for gravel or rock) Tyvek or 3M Polycro window insulation cut to size



#### ADDITIONAL ESSENTIALS

- Clothing system
- Cooking
- Hydration
- Illumination
- Navigation
- First aid / emergencies / fire / repair

## CLOTHING SYSTEM - FOOTWEAR

Use trail running shoes!



- 1984 study done by the U.S. Army Research Institute showed that 1 pound on your feet equals 5 pounds on your back due to increased energy expenditure of lifting and swinging the weight.
- Many great options such as Topo Athletics Traverse (above), Altra, Hoka, and many more.
- Choose shoes that will dry quickly. Skip the waterproof shoes- they dry much more slowly and get too hot
- Fit is KEY. Get one size larger with space in the toes for swelling and wool socks

#### CLOTHING SYSTEM - RAIN GEAR AND INSULATION

#### Layers and NO COTTON

Good rain gear required: discount store

- Frogg Toggs (DriDucks) 5oz jacket, 5oz pants \$22
- Marmot PreCip <u>jacket</u> and <u>pants</u> \$120 and heavier

Insulation layers- puffy jacket with fleece jacket and pants

- Amazon Essential puffer jacket \$54
- 100 weight fleece jacket- any discount store- Old Navy too!

Synthetic base layer (long johns) top and bottoms

Synthetic t-shirt

Fleece hat

Fleece gloves

Wool socks

Look at REI Garage, Sierra Trading Post, eBay for deals

#### HYDRATION



Water bottle- skip the Nalgenes (too heavy!) - save 10 oz by switching to two disposable 1L pop-top bottles instead, such as Smartwater or Life WTR. They last for thousands of miles!

Water purification— traditional filters are heavy, complicated, expensive, and slow. Instead, I recommend:

- <u>Sawyer Squeeze filter</u> \$30, 3oz Just collect water and drink!
- Best camp filter- a gravity filter with 3L of capacity. Use the Sawyer Squeeze with a <u>Sawyer</u> <u>Coupler</u> \$3 and a <u>CNOC Vecto 3L bag</u> \$25





#### COOKING SYSTEM - STOVES

- Alcohol- uses denatured alcohol
  - o cheap fuel, ultralight, slower than butane
  - O NOT ALLOWED IN SCOUTS BSA (fuel can spill)
  - o <u>Trail Designs Caldera Cone with Kojin stove</u> is the BEST \$35, 2.5oz

#### • Esbit- uses solid fuel tablets

- o cheap, ultralight, slower than butane, leaves messy residue on pot
- o <u>Esbit Pocket Stove</u> \$11, 4oz

#### Butane canister stoves (recommended)

- fast, simple to use, heavy fuel canisters
- LIGHTEST- on top of canister- <u>BRS 3000T stove</u>- \$17, .8oz (great for solo pots)
- Best for Group Cooking: <u>MSR Pocket Rocket Deluxe</u> \$70
- Tough, excellent Stove for patrols: <u>Soto Amicus</u>: \$54
- (Skip the Jetboil- too heavy and expensive)
- Winter stove- remote canister for liquid feed- important below freezing- <u>Fire</u>
   <u>Maple FMS-118</u> \$40, 5oz

#### COOKING SYSTEM- FOOD PREP

Cookware: ONE pot, ONE spork, ONE cup (add ONE bowl for groups)

- ONE pot for boiling water and cooking
  - Walmart Grease Pot 3.7 oz, \$8.50! and Coghlans Pot Grabber 1.3 oz, \$6.00!
  - Tougher: Toaks Titanium 650 \$37, 2.8 oz- great size for solo use
  - o Great for groups: Lixada 1100 titanium, 5.4 oz, \$32
- One utensil such as <u>UCO Spork</u> (mine lasted the whole PCT!) or <u>long handle</u> <u>titanium spoon</u> for eating from freeze dried meals.
- Cup? Your pot works great! Add a used Starbucks cup or small plastic cup.
- Cotton bandana for cleaning (and many other things!), a small piece of sponge, or a couple pinecones

#### LIGHTING

Get an LED headlamp for hands-free.



- Two choices: battery or rechargeable
  - battery: Uses standard AAA or AA batteries (skip the lithium coin battery lights)
  - Rechargeable: great way to go! Add a powerbank to charge the headlamp and your phone!
- My current favorite: <u>Nitecore NU 25 UL</u> 400 lumen, \$37



#### NAVIGATION



All Scouts need a compass. Phone GPS is great, but compass backup is essential

Silva, Suunto, and Brunton are the best ones to get

- <u>Suunto A-10</u> is a good one \$18, 1.6 oz
- <u>Silva 1-2-3</u> is also good \$15, .9 oz

BUT GPS navigation is also essential! <u>Gaia GPS</u> is great for planning routes (free version). With Gaia Premium (\$3/month) you can download maps to your phone and print maps as well.

For the PCT, the <u>FarOut Guide</u> is amazing.

#### EMERGENCY COMMUNICATION

We always carry Satellite Communication on backcountry trips- especially Scout trips.

We use the <u>Garmin InReach Mini</u> for emergency communication as well as staying in touch with families at home. \$300 + subscription

The iPhone 14 and 15 also have emergency satellite communication (although no satellite messaging with families).

Other devices: Spot, Zoleo, Bivy Stick, Motorola Defy.



#### FIRST AID / EMERGENCIES / REPAIR / FIRE

Small first aid kits are fine for Scouts (adults carry larger kits). Wilderness First Aid training is EXCELLENT.

Have: whistle, some dental floss/thread, and a small amount of duct tape for repairs (+patch kit if you use an air pad).

Add emergency firestarter such as a second lighter, waterproof matches, or small striker (flint/steel) and a small ziplock with cotton balls in petroleum jelly

Knife- keep it simple! Opinel knives are great, such as the 3.4" blade No. 8 \$18.50, 1.7 oz. I used the Victorinox Classic SD on the PCT and didn't need more.

#### LUXURY ITEMS

Now that you have the essentials, don't fill that space with stuff you don't really need.

- Bring 1-2 luxury items that will ADD to the experience such as a wide air pad or an ultralight chair (my favorite 1lb chair)
- Choose lightweight luxury items
- Your real luxury is the joy of freedom in the backcountry!



#### PACK BASED ON THE TRIP, AND HIKE YOUR OWN HIKE!

What is your trip like? Pack based on that!

- Ultralight thru-hiking vs. winter hot tent backpacking
- 50 Miler vs. 1 night
- 5 mile day vs. 20 mile day

Hike your own hike!

 Be intentional, but carry what you want to! There are lots of ways to enjoy backpacking!

## GEAR Q AND A

10 minute break after Q and A- feel free to check out the gear!

#### NATIONAL OUTDOOR AWARDS

The National Outdoor Award program can motivate Scouts to get into the backcountry! Check it out and promote these!

Many Scouts in our troops are earning these awards. Many have multiple 50 Milers and they want to keep going!

The goal: great backcountry experiences will lead to lifelong interest in the outdoors



#### ADVICE - TRIP PLANNING AND PREPARATION

Conduct pack checks before trips to ensure safe packing and avoid overpacking.

Use a hanging scale to weigh packs. We use a <u>fish scale \$20</u>. Weight food bags, too!

Have maximum weights for Scouts and Adults for longer trips/50 Milers. We use 30 pound base weight maximum and 1.5-2 lbs of food per day.

Have full pack shakedowns before longer trips such as 50 Milers. Last minute packing is always heavier!

Heavy packs can really affect a trip (adults too!) Remind the adults to save extra capacity to help Scouts in need.

#### RECOMMENDATIONS: TROOP GEAR

```
Adjustable torso backpacks (can adjust for diff age scouts)

Cook sets (small pot + stove)
```

Lightweight Foam pads (durable, light)

Tents (2 or 3 person single wall) everything included (poles, stakes)

#### CONSIDERATIONS FOR YOUNGER/SMALLER SCOUTS

Consider the strength and experience of Scouts in the group. Bigger, stronger Scouts carry more weight.

Remind Scouts of weight relative to body weight. REI:

When determining your pack weight, follow these very general guidelines: A loaded backpacking pack should not weigh more than about 20 percent of your body weight. (If you weigh 150 pounds, your pack should not exceed 30 pounds for backpacking.)

The goal: Type 1 and Type 2 fun. NOT Type 3- especially for younger Scouts!

#### CONSIDERATIONS FOR FEMALE SCOUTS

Peeing in the woods and other considerations for female scouts pStyle: <a href="https://www.thepstyle.com/">https://www.thepstyle.com/</a>

Kula Pee Cloth: <a href="https://kulacloth.com/pages/faqs">https://kulacloth.com/pages/faqs</a>

Diva Cup: https://shopdiva.com/pages/learn-about-menstrual-cups

Period underwear: <a href="https://www.thinx.com">https://www.knix.com</a>

Address the challenges directly and matter of fact, even with male scouts present.

Extra wipes, garbage bags, ziplocks, underwear, tampons

#### HOW LIGHTWEIGHT CAN CHANGE A SCOUT'S EXPERIENCE

Logan- renewed interest in Scouting

Mike- father/son experience

Younger Scouts- Lily, Q, Hazel



#### ULTRALIGHT SCOUTING RESOURCES - VIDEOS

Scouting Lighter: Ultralight Makeover with Grant Sible, Gossamer Gear Part 1, Part 2

Scouting Lighter: Philip Werner, Section Hiker

Scouting Videos by Ryan Jordan, Founder- BackpackingLight, and former Scoutmaster:

- Boys in the Wild
- Montana High Adventure
- Camp Parsons High Adventure

#### ULTRALIGHT SCOUTING RESOURCES

Scouting Magazine- ultralight gear on a budget

BackpackingLight 3 season Scout Gear List

Best budget gear for Philmont


Boys Life Ultralight Gear list

Scouting Magazine- Montana Venture 1 Crew

<u>Lightweight Scouting group gear</u>

<u>Outdoor Gear Lab Budget Ultralight</u>

# ULTRALIGHT BACKPACKING COMPANIES AND RESOURCES



The first book to get: Lighten Up!

BackpackingLight

Adventure Alan

3F Ultralight- good, cheap, Chinese

Gossamer Gear

**Zpacks** 

Mountain Laurel Designs
AntiGravityGear - great prices
Trail Designs
Equinox Gear

Bearpaw Wilderness Designs

<u>Tarptent</u>

<u>Oware</u>

<u>Hammock Gear</u>

<u>Dutchware Gear</u>

