Life to Eagle Scout Trail Lake Shores District



Presented by Liz Anne Bowman LakeShoresAdvChair@hotmail.com Lake Shores District Advancement Chair Chief Seattle Council

A Scout is

Trustworthy, Loyal, Helpful, Friendly, Courteous, Kind, Obedient, Cheerful, Thrifty, Brave, Clean and Reverent





Where to find Eagle Scout Advancement information?

- In the Scouts BSA Handbook
- On the Eagle Scout Rank Application
- In the Guide to Advancement
- On the Lake Trails territory website: <u>seattlebsa.org/lake-trails/</u>



 On the Chief Seattle Council website: seattlebsa.org/advancement/advancement-Eagle Scout

Always use the most recent Project Workbook and Eagle Scout Rank Application which are available on the Council's website. *Using older forms will cause delays.*



Life to Eagle Scout Trail Lake Shores District

We will break this discussion into 2 sections:

1) The Eagle Scout Service Project

2) The Eagle Scout Rank Application







Prepared. For Life.

Life to Eagle Scout Trail Lake Shores District

The Eagle Scout Service Project







Prepared. For Life.

Be sure to use the most recent Eagle Scout Project Workbook. If you use an older version, the district reviewer may require that you redo your proposal on the current form.



Eagle Scout Service Project Workbook







Requirement 5 – Eagle Scout Service Project

"While a Life Scout, plan, develop, and give leadership to others in a service project helpful to any religious institution, any school, or your community."

- Be Prepared Tip #1 Read the workbook! Almost all questions can be answered by reading the workbook. Additionally, your signature on Proposal Page H is your **promise** that you have read the entire workbook, including the 'Message to Scouts and Parents or Guardians'.
- "While a Life Scout" means work on the project—including planning—begins after the Life Scout board of review. It's okay to discuss project ideas before achieving Life rank.
- "Give leadership to others" means that there needs to be at least 2 people besides the scout involved with the project. "Councils, districts, and units shall not establish requirements for the number of people led, or their makeup, or for time worked on a project."

[Guide to Advancement 9.0.2.4]



- Be Prepared Tip #2 Discuss your project idea with your intended beneficiary, your Scoutmaster and your Troop committee. Making a presentation to the committee can be an invaluable tool for getting feedback about your proposal before you approach the District review team. Your Scoutmaster and Troop committee should review your project to determine if it meets the requirements for an Eagle Scout Service project and is feasible. They can also help you consider safety issues.
- Although you may begin planning and filling out the Workbook as soon as you earn Life rank, you must get District approval <u>before</u> scheduling the project, gathering materials or beginning any work.
- Be Prepared Tip #3 Lake Shores District recommends that you contact the Eagle Scout Project Review Team at least 30 days before you want to begin work on your project.



Restrictions and Other Considerations

There are no required minimum hours for a project. No one may tell you how many hours must be spent on it.

- Routine labor is not normally appropriate for a project. This might be defined as a job or service you may
 provide as part of your daily life, or a routine maintenance job normally done by the beneficiary (for example,
 pulling weeds on the football field at your school).
- While projects may not be of a commercial nature or for a business, this is not meant to disallow work for community institutions, such as museums and service agencies (like homes for the elderly, for example), that would otherwise be acceptable. Some aspect of a business operation provided as a community service may also be considered; for example, a park open to the public that happens to be owned by a business, but primarily benefits the community.
- A project may not be a fundraiser. In other words, it may not be an effort that primarily collects money, even for a worthy charity. Fundraising is permitted only for securing materials and facilitating a project, and it may need to be approved by your council. See "Eagle Scout Service Project Fundraising Application" later in this workbook.
- No more than one Eagle Scout candidate may receive credit for working on the same Eagle Scout service project.
- Projects must not be performed for the Boy Scouts of America, or its councils, districts, units, or properties.

Eagle Scout Service Project Workbook page 3



Prepared. For Life.®

Project Ideas – Discussion

Do you think these ideas qualify as Eagle Projects? Why or why not?

*Conduct a pet food drive for the Humane Society by placing collection bins outside a grocery store

*Remove invasive plant species at a local park and replace with native plants.

*Create a 100 ft. section of trail at Camp Edward

*Create fliers to inform about a homeless shelter and solicit donations for the shelter

*Add a fence alongside a trail at a local park.

*Conduct a "Racial Consciousness" forum at a local high school.

*Assemble personal hygiene kits for distribution by a local homeless shelter.

*Create a database of local military service personnel and conduct a letter-writing campaign for troops overseas.

*Restore barked areas at a chartered organization's property



Project Ideas – Discussion (continued)

*Conduct a pet food drive for the Humane Society by placing collection bins outside a grocery store. (Needs to be revised, does not provide leadership opportunities.)

*Remove invasive plant species at a local park and replace with native plants.

*Create a 100 ft. section of trail at Camp Edward. (Needs to be revised, project cannot benefit BSA.)

*Create fliers to inform about a homeless shelter and solicit monetary donations for the shelter. (Needs to be revised, project cannot be a fundraiser) *Add split-rail fence alongside a trail at a local park.

*Conduct a "Racial Consciousness" forum at a local high school.

*Assemble personal hygiene kits for distribution by a local homeless shelter.

*Create a database of local military service personnel and conduct a letterwriting campaign for troops overseas.

*Restore barked areas at a chartered organization's property. (Needs to be revised, comes under "routine maintenance.")



The Eagle Scout Service Project Workbook

- 3 sections to the workbook: Proposal, Plan, Report
 - <u>Proposal</u>: after achieving Life rank and before getting approval signatures
 - <u>Plan</u>: after getting district approval and before doing the project
 - <u>Report</u>: after project completion and before Eagle Scout Board of Review
- The sections of the workbook do not adjust their size to accommodate the text – only provide enough details needed to explain your project
- Take pictures (if possible) or assemble other before/after documents. Attach as a separate document when you submit your proposal
- Be sure to track hours worked (yours and volunteers)
- Use complete sentences. Check spelling, punctuation, and grammar.
 The current workbook does not have a "spell check" feature



Instructions for Preparing Your Proposal --Meeting the Five Tests of an Acceptable Eagle Scout Service Project

- 1. It provides sufficient opportunity to meet the Eagle Scout service project requirement. You must show that planning, development, and leadership will take place; and how the three factors will benefit a religious institution, a school, or your community.
- 2. It appears to be feasible. You must show the project is realistic for you to carry out.
- **3.** Safety issues will be addressed. You must show you understand what must be done to guard against injury, and what will be done if someone gets hurt.
- 4. Action steps for further detailed planning are included. You must make a list of the key steps you will take to make sure your plan will have enough details so it can be carried out successfully.
- 5. You are on the right track with a reasonable chance for a positive experience.

When completing your proposal, you only need enough detail to show a reviewer that you can meet the tests above. The proposal is only the beginnings of planning. Most of your planning will come with the next step, preparation of your project plan.



- Decide on a project idea
- Provide the beneficiary with "Navigating the Eagle Scout Service Project" document
- Complete the *proposal* section of the workbook
- Have proposal reviewed and approved by the project beneficiary
- Have proposal reviewed by your Troop (Scoutmaster and Unit Committee)

Navigating the Eagle Scout Service Project

Information for Project Beneficiaries

Thank You and Congratulations

Congratulations on your selection as an Eagle Scout service project beneficiary, and thank you for the opportunity you are making available to an Eagle Scout candidate. Support from community organizations is important to Scouting just as important as Scouting's contributions are to the community. Scouts provide important services, and benefiting organizations such as yours provides a vehicle for personal growth.

The Eagle Scout Rank and the Service Project

Service to others is an important part of the Scout Oath: "... to help other people at all times." Each year tens of thousands of Scouts strive to achieve the coveted Eagle Scout rank by applying character, citizenship, and Scouting values in their daily lives. One of the rank requirements is to plan, develop, and give leadership to others in a service project helpful to any religious institution, school, or community. Through this requirement, Scouts practice what they have learned and gain valuable project management and leadership experience.

Typical Projects

There are thousands of possible Eagle Scout projects. Some involve building things, and others do not. There have been all kinds: making birdhouses for an arboretum, conducting bicycle safety rodeos, constructing park picnic tables or benches, upgrading hiking trails, planting trees, conducting well-planned blood drives, and on and on. Other than the general limitations noted below, there are no specific requirements for project scope or for how many hours are worked, and there is no requirement that a project have lasting value. What is most important is the impact or benefit the project will provide to your organization. In choosing a project, remember it must be something a group with perhaps limited skills can accomplish under the leadership of your Eagle Scout candidate. In order to fulfill the requirement, the Scout must be the one to lead the project. Therefore, it is important that you work with the Scout and not with the Scouts parents or leaders.

Projects Restrictions and Limitations

- Fundraising is permitted only for facilitating a project. Efforts that primarily collect money, even for worthy charities, are not permitted.
- Routine labor, like a service Scouts may provide as part of their daily lives such as mowing or weeding a church lawn, is not normally appropriate. However, if project scale and impact are sufficient to require planning and leadership, then it may be considered.
- Projects are not to be of a commercial nature or for a business, though some aspects of a business operation
 provided as a service, such as a community park, may qualify.
- The Scout is not responsible for any maintenance of a project once it is completed.

Approving the Project Proposal and Project Scheduling

Once a potential project is identified, you must approve your Scout's proposal. Regular communications with the Scout can make this quick and easy, but be sure you have both discussed and considered all aspects of the project to ensure your Scout has a clear understanding of your expectations and limitations. Keep in mind the proposal is merely an overview—not a comprehensive project plan.

Some projects may take only a few weeks or months to plan and carry out, while others may take longer. Scouts working toward the Eagle rank are typically busy, so scheduling flexibility may be important. The proposal must also have several approvals, besides yours, before project planning occurs and work begins. Therefore, if a proposed project must be completed by a certain rapidly approaching date, it may be a good idea to consider something different. Remember, too, that all work must be completed before the Scout's 18th birthday.

Eagle Scout Service Project Workbook page 30



Prepared. For Life.®

- Submit your proposal for district approval
 - <u>seattlebsa.org/lake-trails/eagle-scout-advancement-</u> <u>resources/eagle-scout-service-project-helps/</u>



 Email your entire workbook and signature page to the Lake Shores District Review team:

LakeShoresEagleReview@hotmail.com

*Put your name, troop # and project name in the subject line. *Include your project workbook as an attachment including a copy of the signature page(s) with signatures from your unit leader, unit committee, and beneficiary.

*Include any images in pdf or word format as a separate document



Next Steps

*Exchange emails/information with the assigned reviewer leading up to a personal meeting for final district approval. Always use "reply all" – to comply with BSA's no one-on-one safety policy

*Update your proposal with any suggestions made by the reviewer

*Complete the next section of the workbook – The Project Plan

*Complete your project – make sure to take before, during & after pictures; use a sign-in sheet to track who helped and how many hours were worked (including the hours spent planning and completing the workbook).

*Complete the next section of the workbook – The Project Report


*Get project beneficiary and Scoutmaster final approval signatures



Eagle Scout Service Project Workbook

Common errors to avoid

Eagle Scout Service Project Workbook



- Enter your full legal name
- Include your beneficiary's name in the title



Prepared. For Life.®

> Proposal page C:

When do you plan to begin carrying out your project?

When do you think your project will be completed?

Do not enter a specific date here (ex: March 10) as this implies you have already scheduled your project before district approval. Consider something more open ended such as "Fall 2023" or "December 2023"

Proposal page C:

Include images on an additional document.

Include images as a separate document. You will also want these for your Eagle Scout Board of Review



Proposal page G:

 Safety Issues
 The Guide to Safe Scouting is an important resource in considering safety issues.

 Describe the hazards and safety concerns of which you and your helpers should be aware.
 Read the "Age Guidelines for Tool Usage" at Scouting.org

- Describe the hazards and safety concerns, not what you are going to do about them. Ex: "hammers can cause crushing injuries" is a description of the safety concerns associated with hammers
- Indicate you have read the Age Guidelines for Tool Usage and will abide by them



Proposal page G:

Project Planning You do not have to list every step, but it must be enough to show you have a reasonable idea of how to prepare your plan. List some action steps you will take to prepare your project plan. For example, "Complete a more detailed set of drawings."

• This section refers to the next section of the workbook:



 Look through the "Plan" section of the workbook and consider some action steps you will take to fill out that section of the workbook. Ex: determine the number of "X" tools needed



- Proposal page H:
 - Do not use digital signatures – it will lock the document
 - Sign the Candidates Promise (after reading the entire workbook)

Caution: Using an Adobe or other PDF reader to insert a "signature" can cause this entire document's contents to be locked preventing future edits; make sure you save a copy if any signatures will be inserted digitally.

Candidate's Promise* Sign below before you seek the other approvals for your propos							
On my honor as a Scout, I have read this entire workbook, including the "Message to Scouts and Parents or Guardians" on page 4. I promis leader of this project, and to do my best to carry it out for the maximum benefit to the religious institution, school, or community I have beneficiary.							
Signed	Date						

* Remember: Do not begin any work on your project, or raise any money, or obtain any materials, until your project has been approved.

Unit Leader Approval*		Unit Committee Approval*						
I have reviewed this proposal and discussed it believe it provides impact worthy of an Eagle Sc will involve planning, development and leadership Scout understands what to do, and how to lead ti the project is monitored, and that adults of not overshadow them.	out service project, a b. I am comfortable t he effort. I will see th	nd in our unit. I have reviewed this proposal, I am comfortable the project is feasible, and I will do everything I can at see that our unit measures up to the level of support						
Signed	Date	Signed Date						
Name (Printed)		Name (Printed)						
Beneficiary Approval*		Council or District Approval						
we will do all we can to see it through on our part is not required, but we have in the financial support (if any) to which We understand any fund raising the Scout co name and that funds left over will come allowed to accept them. We will provide as required. Our Eagle Candidate has provided us a copy of "Nav	. We realize fund formed the Scout a we have agre- onducts will be in a to us if we a e receipts to donors	of to Advancement, No. 33088. I agree on my honor to apply ed. the procedures as written, and in compliance with the policy pur on "Unauthorized Changes to Advancement." Accordingly, I approve this proposal. I will encourage the candidate to prepare a project plan and share it with the designated project coach.						
Service Project, Information for Project Beneficiaries Yes No Signed	Date	Signed Date						
Signed	Date							
Name (Printed)		Name (Printed)						

* While it makes sense to obtain approvals in the order they appear, there shall be no required sequence for the order of obtaining those approvals marked with an asterisk (*). Council or district approval, however, must come after the others.



Eagle Scout Service Project Fundraising Application

> After Project Plan page F:

The Eagle Scout Service Project Fundraising Application must be used in obtaining approval for service project fundraising of monies and for in-kind donations of materials, supplies, tools, or other needs.*

*No application needed for donations from the Unit, Chartered Organization, or friends and relatives.

*In Chief Seattle Council, no application is required to solicit up to \$500 in material from local stores (lumber, food, toiletries, etc.)

It must be clear to all donors or event participants that the money is being raised on behalf of the project beneficiary. Once collected, money raised must be turned over to the beneficiary or to the candidate's unit for deposit until needed for the project. If the unit receives the funds, it must release them to the beneficiary once expenses have been paid.

Eagle Scout Service Project Workbook page 23



Risk Management and Eagle Scout Service Projects

All Eagle Scout service projects constitute official Scouting activity and thus are subject to Boy Scouts of America policies and procedures. Projects are considered part of a unit's program and are treated as such with regard to policies, procedures, and requirements regarding Youth Protection, two-deep leadership, etc.

[Guide to Advancement 9.0.2.14]



Prepared. For Life.[®]

Life to Eagle Scout Trail Lake Shores District

The Eagle Scout Rank Application








Prepared. For Life.

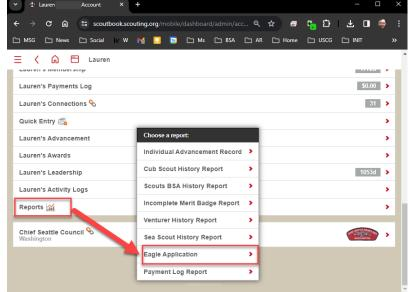
- The application can be auto-• populated from Scoutbook
- Preferred method because data will • match what is recorded at the Council



COUNCIL MUST COMPLETE

Year ly

512-728



BOY SCOUTS OF AMERICA®

The Eagle Scout Rank Application

Requirements are similar to Star and Life rank:

- 1. Be active as a Life Scout for 6 months
- 2. Demonstrate Scout Spirit
- 3. Merit badges (minimum)
 - 14 Eagle scout rank-required
 - + 7 Elective
 - = 21 total
- 4. Position of Responsibility
- 5. Service Project
- 6. Scoutmaster Conference
- 7. Board of Review
- The first 6 requirements do not have to be completed in the listed order.
- *Requirements 1-6 must be completed before the scout's 18th birthday.*

BOY SCOUTS OF AMERICA®



Req. 2 – Demonstrate Scout Spirit

REQUIREMENT 2. As a Life Scout, demonstrate that you live by the principles of the Scout Oath and Scout Law in your everyday life and tell how you have done your duty to God. List the names of individuals who know you personally and would be willing to provide a recommendation on your behalf.

	Name	Address	Telephone	Email
Parents/guardians				
Religious				
Educational				
Employer (if any)				
Two other references				

- Must provide 6 references unless you are not employed
 - Do not leave any lines blank other than employer if you are not employed
- If not affiliated with an organized religion, a second parent or guardian provides the Religious recommendation (still required). If there is no second parent or guardian, the primary parent or guardian may provide the letter
- May ask more than 6 people to provide recommendations but only 5-6 need to be listed on the form.
- "Other" references can be anyone the scout chooses "including parents or guardians not previously listed, other relatives, Scout leaders including those from the Scout's unit, or other Scouts and friends."
- References do **NOT** need to be 21 years of age or older.



Letters of Reference

- Form may be found on the territory website or by request from Advancement Chair or **ESBOR** Coordinator
- seattlebsa.org/lake-trails/eagle-scoutadvancement-resources/northern-trailseagle-scout-rank-application-process/
- Send the form to the people you've listed on your application
- Letters of reference should be sent directly to the Eagle Scout Board of Review Coordinator: Nicola Thornton Lake Shores District EBOR Coordinator 15731 NE 8th Street, #7056 Bellevue, WA 98007 OR

by email to the EBOR Coordinator at LakeShoresEBORCoord@Hotmail.com

You may begin requesting letters of recommendation at any time after earning Life scout rank.



Review

Chief Seattle Council Lake Shores District

Boy Scouts of America

Updated: July 2023

Confidential Eagle Scout Letter of Reference Form

ent #2 to hould be

An Eagle Scout candidate must demonstrate that he or she lives by the principles of the Scout Oath and Law in his or her action daily life. In this regard, the candidate has indicated that you know him or her personally, and that you would be willing the to provide a letter of reference on his or her behalf. On the reverse side of this letter there are additional instructions nay and a copy of the Scout Oath and Law for your reference in preparing this letter. Please note that the contents of the letter will NOT be shown to or discussed with the candidate, nor with anyone not a member of the Eagle Scout Board of

Eagle Scout Candidate's Name:	Unit #:	
Length of time you have known the candidate:	Your Relationship	

Dear Eagle Scout Board of Review:

conduct understand nts to be See additional attached pages f his or her have My Name Date way. Scout protects Signature Telephone hat he or she CLEAN A Scout keeps his or her body and mind fit and clean. He or she goes around with those who believe in living by these same ideals. The Scout helps keep his or her home and community clean. A Scout is reverent toward God. He or she is faithful in his or her religious duties. He or she REVERENT respects the beliefs of others.



Requirement 3 - Merit Badges

- Information on rank application must match the information in the scout's Scoutbook records (at the Council).
- Ask your troop's advancement coordinator for your personal advancement history.
- Compare your troop's records with your blue cards Blue card dates are the official dates. Reconcile your Scoutbook data with your blue cards if necessary.
- For the Eagle Scout Required badges with multiple options, be sure to cross out the badge you're not using for the Eagle Scout Requirement.

NEDIT DADOE			DA				UNIT	MERIT BADGE	DATE UNIT										. '				
MERIT BADGE	+	_	-	-	-	_	NO.	*8 ENVIRONMENTAL SCIENCE	-	_	_		_	-	NO.	MERIT BADGE					_	+	NC
1 CAMPING	0	5	3	0	1	7		OR SUSTAINABILITY	0	8	0	5	1	6		15 FORESTRY	1	0	1	2	1	5	
2 CITIZENSHIP IN THE COMMUNITY	0	9	2	5	1	8	0626	9 FIRST AID	0	7	0	8	1	6		16 ENERGY	0	1	1	0	1	6	
3 CITIZENSHIP IN THE NATION	0	5	2	3	1	6		10 SWIMMING OR HIKING- OR CYCLING	0	4	2	5	1	6		17 SALESMANSHIP	0	2	0	1	1	6	
4 CITIZENSHIP IN THE WORLD	1	0	1	5	1	9	0626	11 PERSONAL MANAGEMENT	0	9	2	4	1	9		18 ART	0	7	0	4	1	6	
5 COMMUNICATION	0	4	2	4	1	8	0626	12 PERSONAL FITNESS	1	0	1	9	1	6	0626	19 PULP AND PAPER	0	7	0	8	1	6	
6 COOKING	0	5	1	3	2	0		13 FAMILY LIFE	0	9	2	6	1	7		20 WILDERNESS SURV.	0	7	0	8	1	6	
7 EMERGENCY PREPARED- NESS OR LIFESAVING	0	8	0	5	1	6	0626	14 FINGERPRINTING	0	7	1	6	1	5		21 RIFLE SHOOTING	0	8	0	4	1	6	



Cross out badges not earned. If a crossed-out badge in #7, #8, and #10 was earned, it may be reentered in 14 through 21. fou must attach the Application for Alternative Eagle Scout Rank Merit Badges for those merit badges earned in place of the Eagle required badge(



Requirement 3 - Merit Badges (continued)

- Be Prepared Tip #1 All merit badges must be completed before the 18th birthday. Many of the Eagle Scout-required badges have specified time components:
 - ✓ Camping: 20 nights of camping
 - ✓ Citizen in the Community: 8 hours volunteer service
 - ✓ Citizen in the Nation: watch/read news 5 days in a row and report
 - ✓ Communication: 3-day journal
 - ✓ Cycling: 7 distance bike rides
 - ✓ Family Life: 90 days of chores
 - ✓ Hiking: 6 days of hikes
 - ✓ Personal Fitness: 12-week fitness program
 - ✓ Personal Management: 13 weeks of finance tracking
 - ✓ Sustainability: 1-month conservation measures
 - Most merit badges cannot be finished in a few days
- Be Prepared Tip #2 Working with Merit Badge Counselors means you must coordinate with another person's schedule. "A Scout is Courteous" means that you show respect for other people's time.
 BOY SCOUTS OF AMERICA"

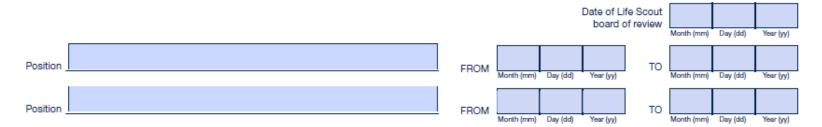
Requirement 4 - Positions of Responsibility

REQUIREMENT 4. While a Life Scout, serve actively in your unit for a period of six months in one or more of the following positions of responsibility. List only those positions served after Life board of review date.

Scout troop. Patrol leader, assistant senior patrol leader, senior patrol leader, troop guide, Order of the Arrow troop representative, den chief, scribe, librarian, historian, quartermaster, junior assistant Scoutmaster, chaplain aide, instructor, webmaster, outdoor ethics guide.

Venturing crew/Sea Scout ship. President, vice president, secretary, treasurer, quartermaster, historian, den chief, guide, boatswain, boatswain's mate, yeoman, purser, storekeeper, chaplain aide, outdoor ethics guide, crew leader, media specialist, specialist or webmaster.

Lone Scout: Leadership responsibility in your school, religious organization, or club, or elsewhere in your community.



- You may count any qualifying position held after the Life Board of Review.
- You can meet the 6-month element of the requirement through any combination of *nonconcurrent* qualifying positions served. That is, only one position can be counted for any time period, even if you actually held more.



• On the Eagle Scout rank application, fill in your Project Name, the total number of hours worked and the completion date.

REQUIREMENT 5. While a Life Scout, **plan, develop, and give leadership to others** in a service project helpful to any religious institution, any school, or your community. (The project must benefit an organization other than the Boy Scouts of America.) A project proposal must be approved by the organization benefiting from the effort, your unit leader and unit committee, and the council or district before you start. You must use the *Eagle Scout Service Project Workbook*, No. 512-927, in meeting this requirement.


Project name:	Date project finished			
Grand total of hours: (from Eagle Scout Service Project Workbook-for statistical purpo	ises only)	Month (mm)	Day (dd)	Year (yy)



Requirement 6 – Participate in a Unit Leader conference

REQUIREMENT 6. While a Life Scout, participate in a unit leader conference.

Date conference was held



CERTIFICATION BY APPLICANT. On my honor as a Scout, Venturer, or Sea Scout all statements on this application are true and correct. All requirements, with the exception of my board of review, were completed prior to my 18th birthday.*

In preparation for your board of review, prepare and attach to your Eagle Scout Rank Application a statement of your ambitions and life purpose and a listing of positions held in your religious institution, school, camp, community, or other organizations, during which you demonstrated leadership skills. Include honors and awards received during this service.

Signature of applicant	Telephone	Date						
*Or the date established by an extension of time granted by the National Council (see the Guide to Advan	1	Month (mm)	Day (dd)	Year (yy)				
date does not apply to Scouts registered beyond the age of eligibility as provided for in the Guide to Advancement, section 10.0.0.0.								

*Note the boxed text that instructs you to prepare "...a statement of your ambitions and life purpose." Our Council does not require that this statement be turned in with the rank application, but it can be. You will need to submit it to the Eagle Scout Board of Review Coordinator before your Board of Review if you have not sent it to the council with your application.

*Requirements 1-6 must occur before your 18th birthday. Requirement 7 – the Eagle Scout Board of Review – can occur after your 18th birthday.



• After the Scout, Scoutmaster, and Committee Chair sign the application, email or deliver it to the Council office: membership@seattlebsa.org

• PDF's only, no image files

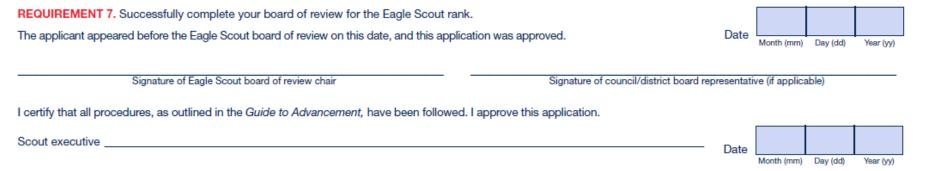
CERTIFICATION BY APPLICANT. On my honor as a Scout, Venturer, or Sea Scout all statements on this application are true and correct. All requirements, with the exception of my board of review, were completed prior to my 18th birthday.*

In preparation for your board of review, prepare and attach to your Eagle Scout Rank Application a statement of your ambitions and life purpose and a listing of positions held in your religious institution, school, camp, community, or other organizations, during which you demonstrated leadership skills. Include honors and awards received during this service.

Signature of applicant		Date	Month (mm)	Day (dd)	Year (yy)
UNIT APPROVAL (personal signatures required)					
Signature of unit leaderScoutmaster, Advisor, or Skipper	Telephone	Date	Month (mm)	Day (dd)	Year (yy)
Signature of unit committee chair	Telephone	Date	Month (mm)	Day (dd)	Year (yy)
BSA LOCAL COUNCIL VERIFICATION. According to the records of this council, the as as accurate.	oplicant is a registered member of this u	nit and	this applic	ation is a	approved
Signed Position		Date	Month (mm)	Day (dd)	Year (yy)



Requirement 7 – Complete an Eagle Scout Board of Review



The District will:

Reserve a room at Bellevue City Hall on a 1st or 3rd Thursday

Provide at least one District representative to preside over your ESBOR

The Troop will:

Provide 2 adults who are not your Scoutmaster, assistant Scoutmaster or a relative to sit on the Board of Review. *These adults do not have to be registered with the BSA.* "The scout or scout's family shall have no part in selecting any board of review members." [Guide to Advancement 8.0.0.3]

The Scout will:

Be dressed in complete uniform with current patches, including position

Be prepared to discuss your Eagle Scout Service Project, your scouting career and your future plans Bring your Eagle Scout Service Project Workbook and any pictures or supporting documents



Summary after approval of your Service Project

This document can be downloaded here:

<u>seattlebsa.org/lake-</u> <u>trails/eagle-scout-</u> <u>advancement-resources/eagle-</u> scout-service-project-helps/



BOY SCOUTS OF AMERICA

Lake Shores District Trail to Eagle Scout Rank after the Service Project

Congratulations on getting your Eagle Scout Service Project Proposal Approved! Now What?

Eagle Scout Service Project

- Complete the Project Plan section of the workbook
- Schedule and carry out your project
- Complete the Project Report section of the workbook, obtain all signatures

Submit Eagle Scout Rank Application:

- Download the most current Eagle Scout Rank Application here: <u>https://seattlebsa.org/advancement/advancement-eagle-rank-application/</u>
- Submit your application to Chief Seattle Council Service Center by mail or email: 3120 Rainier Ave S Seattle, WA 98114
 - E-mail: membership@seattlebsa.org
- The application instructs you to "prepare and attach to your Eagle Scout Rank Application a statement of your
 ambitions and life purpose..." Do not send this with your application. Instead, you will send it directly to the Lake
 Shores District Eagle Scout Board of Review Coordinator when requested to do so

Reference Letters:

- Reference Letters can be requested any time after you obtain the rank of Life Scout
 - Chief Seattle Council uses a specific form. The Lake Shores District version of the Letter of Reference form is attached separately or can be downloaded here:
 - o https://seattlebsa.org/download/71/lake-shores/47015/eagle-ref-letter-lsd-7-2023.pdf
 - Check with your proposed references to see if they will write you a reference before listing their names on the application
 - o Do not leave any references blank (except employer if you don't have one)
 - Religious reference: if you are not active in an organized religion, you can ask your second parent/guardian (other than the parent/guardian already requested). If you have only one parent/guardian, that person can write your religious reference
 - References should not be given to the scout but should be sent directly via mail or email to: Nicola Thornton
 - Lake Shores District Eagle Scout BOR Coordinator 15731 NE 8th St. #7056
 - Bellevue WA 98008
 - LakeShoresEBORCoord@hotmail.com

Eagle Scout Board of Review (ESBOR)

- After you have submitted your Eagle Scout Rank Application, the Council will verify your application and forward
 it to the Lake Shores District Eagle Scout Board of Review Coordinator who will then contact you to schedule
 your Board of Review and request any further documentation needed.
 - Eagle Scout Board of Review Coordinator:
 - Nicola Thornton

LakeShoresEBORCoord@hotmail.com

- Do not submit any forms (other than letters of reference) to the BOR Coordinator until you receive an email
 asking to do so. The ESBOR coordinator will reach out to you via email when your application has been verified
 by the council
- Lake Shores District ESBORs are conducted at Bellevue City Hall at the date and time provided by the Eagle Scout Board of Review Coordinator, generally on the first and third Thursdays of the month Address: 450 110th Ave. NE, Bellevue, WA 98004
- More information will be provided when your Board of Review is scheduled



Certification and Court of Honor

After your successful Eagle Scout Board of Review, your application needs to be returned to the Council Service Center where it will be certified by our Council Scout Executive and forwarded to the National BSA Office for final certification.

Following final certification, the National BSA Office will issue your Eagle Scout certificate. The Council will notify you when your Eagle Scout Certificate arrives at the Council Service Center. *This step can take 2-4 weeks*.

You may hold your Eagle Scout Court of Honor **ONLY** <u>AFTER</u> you receive your certificate.



2024 Eagle Scout Banquet

SIXTY-THIRD ANNUAL



63RD Annual Eagle Scout Recognition Banquet May 15, 2024 Museum of Flight

> Featuring Keynote Speaker Eagle Scout Bill Steele

en.wikipedia.org/wiki/Bill Steele (cave explorer)



Prepared. For Life.®

ONCE AN EAGLE ALWAYS AN EAGLE boy scouts of America®



FPAR

Prepared. For Life.®

Trail to Eagle Scout Resources

Chief Seattle Council Advancement

Most current Eagle Scout Service Project Workbook and Eagle Scout Rank application

seattlebsa.org/advancement/advancement-eagle/

Guide to Advancement

scouting.org/programs/scouts-bsa/advancement-and-awards/resources/

Scouts BSA Handbook – Eagle Scout Rank requirements

Order print copy – <u>scoutshop.org</u>

Lake Trails Territory Eagle Scout resources seattlebsa.org/lake-trails/eagle-scout-advancement-resources/

Contact Liz Anne Bowman, Lake Shores District Advancement Chair LakeShoresAdvChair@hotmail.com

